

## Servcorp Limited

# Annual General Meeting

Wednesday 21 November, 2012

A.G. Moufarrige CE0 Marcus Moufarrige C00

**②SERVCORP** 

# Operational Highlights FY 2012

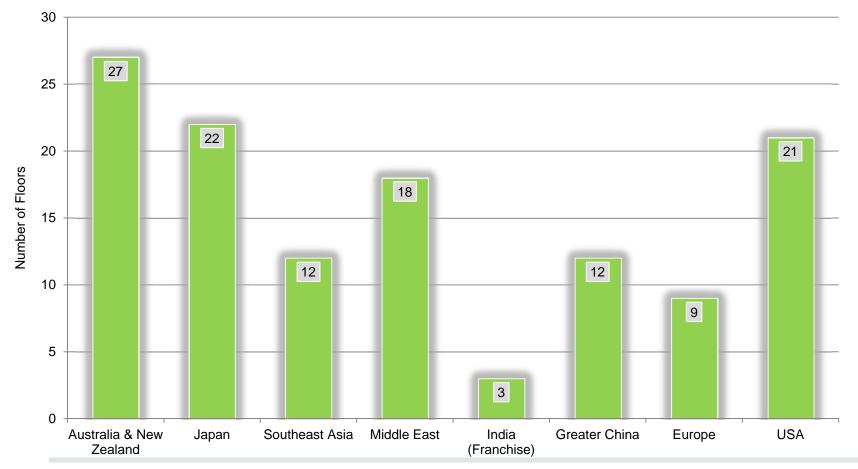


- Revenue of \$200,785,000, up 10% on FY 2011
- Mature NPBT up 20% to \$37,307,000, in line with guidance
- NPBT of \$18,329,000, 7% above guidance
- Operating cash flow up 70% to \$32,003,000
- Unencumbered cash balances of \$95,765,000
- NTA backing of \$1.87 per share
- Total dividend of 15.0 cps, 67.5% franked



# Operational Highlights FY 2012

Total Floors at 30 June 2012 = 124



#### **②SERVCORP**

# Financial Results FY 2012



	FY 2012 \$AUD 000's	FY 2011 \$AUD 000's	%	Constant Currency %
Total revenue	200,785	182,056	10%	12%
Mature floor net profit before tax	37,307	31,019	20%	
Immature floor loss	(18,978)	(27,983)	(32%)	
Total net profit before tax	18,329	3,036	504%	503%
Тах	(3,528)	(543)	550%	
Net profit after tax	14,801	2,493	494%	

### Financial Results FY 2012




	As at 30 June 2012 \$AUD 000's	As at 30 June 2011 \$AUD 000's	%
Cash balances	104,334	99,993	4%
Cash balance (unencumbered)	95,765	91,269	5%
Total Net Assets	198,709	192,612	3%
Net Tangible Assets (per share)	\$1.87	\$1.81	3%
	FY 2012	FY 2011	%
Earnings per share (cents per share)	15.0 cps	2.5 cps	500%
Dividend per share (cents per share)	15.0 cps	10.0 cps	50%

## Mature Business FY 2012

- FY 2012 was a challenging year:
  - $\circ$  economically
  - o commercially; and
  - o from a trading point of view
- Competition in many markets continues to be aggressive
- We are encouraged by
  - o Revenue growth of 10%
  - o Mature profit growth of 20%
- Revenue and profit growth achieved despite the strong AUD
- Average mature floor occupancy stable at 78% (FY 2011: 79%)
- At 30 June 2012 there were 124 floors in 52 cities in 21 countries





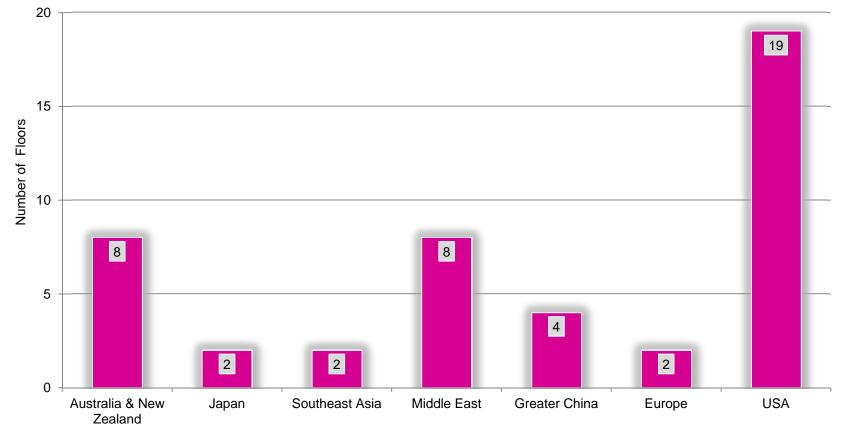
## Immature Business FY 2012



- Immature floor revenue continues to increase modestly each month
- We are satisfied with the progress of immature floors, except in the USA;
  - o Challenges experienced caused an initial lag in revenue growth
  - Revenue lag has impacted the rate of maturity of our USA floors
  - Overall USA revenue is approximately 12 months behind original projections
  - o Revenue growth for the USA for FY 2012 is however on target
  - o Immature USA floors will not become mature until 1 July 2013
- 45 floors immature at 30 June 2012

### Immature Business FY 2012


#### Immature Floors by Region at 30 June 2012 = 45



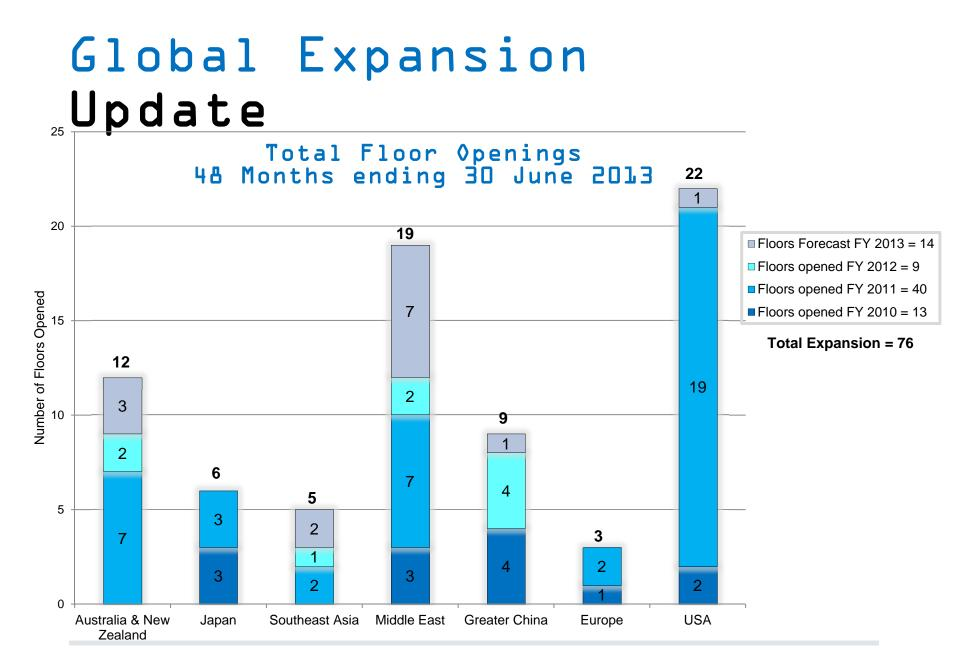
## Global Expansion Update



- FY 2011 was Servcorp's biggest expansion year ever, opened 40 floors
- Slowed expansion in FY 2012, opening 9 floors
- 62 new floors opened in the 36 months to 30 June 2012
- Anticipate opening approximately 14 floors in FY 2013







#### **Buyback**



- Servcorp announced an on-market buy-back;
  - o effective 11 September, 2012
  - o to buy up to 5.0 million ordinary shares
  - o for a maximum period of 12 months
- The Directors have decided to implement this buy-back;
  - o to utilise surplus cash; and
  - o to improve EPS for shareholders
- There is no guarantee that any shares will be bought back.
- No director (or entity associated with a director) will sell into the buy-back
- As at 21<sup>st</sup> November 2012, Servcorp has bought back 8,532 shares at an average price of \$3.10

## Dividend FY 2012

• Total dividends paid in relation to FY 2012 of 15.0 cents per share, 67.5% franked

#### Dividend FY 2013 Forecast

- We expect to pay the following fully franked dividends:
  - Interim dividend of 7.5 cents per share
  - Final dividend of 7.5 cents per share

These payments are subject to currencies remaining constant, global financial markets remaining stable and no unforeseen circumstances

#### Trading Update Ql FY 2013

- Global financial market turmoil continued to impact business confidence and office sales
- Trading conditions were very challenging, particularly in Singapore, Australia, Japan and the USA
- Trading results were substantially lower than originally expected but we have now introduced measures to reduce vacancy
- So far in FY 2013 we have opened 4 new floors in:
  - Singapore
  - Melbourne
  - Parramatta
  - Perth
- We also expanded one floor in Hong Kong





## Outlook



- Despite a very challenging first quarter, where profits were below expectations, we intend to maintain our NPBT guidance of approximately \$27 million:
  - Approximately \$9 million in H1 FY 2013, 10% ahead of H1 FY 2012
  - Approximately \$18 million in H2 FY 2013, 77% ahead of H2 FY 2012
- Should we achieve this projection, we will have managed a 47% increase in NPBT over FY 2012

This forecast assumes currencies remain constant, global financial markets remain stable and no unforeseen circumstances

- We now expect to open 14 floors in FY 2013
- With a virtual base of 35,000 packages and 137 serviced office floors by 30 June 2013, Management remain very optimistic for the future outlook of Servcorp
- With 1,100 vacant offices, and an additional 400 under construction, Servcorp's potential future positive cash flow far exceeds current performance



## Servcorp Limited

# Annual General Meeting

Wednesday 21 November, 2012

A.G. Moufarrige CE0 Marcus Moufarrige C00

**②SERVCORP**